






Product Catalogue

















ERMETAL, founded in 1978, is a global company engaged in manufacturing functional furniture for dental laboratories and practices.

international arena.

As the leading manufacturer for dental practices and laboratories, ERMETAL gives dentists and dental technicians the best service possible by falling back on its 7000 m² big production facility, competency and expertise of 50 staff members, and in the constant search for new technologies.

ERMETAL is able to observe projects directly on-site, benefits not only from its highly-experienced designers and state of the art production technologies when manufacturing homogenous products, but also when going beyond this and focus on needbased and tailor-made products.

Strengthen its production capacity by investing in human potential and new technologies, widen its product portfolio through research and development.

Always there, when you need a reliable product. Because experience starts from the line...

Since its establishment, it has provided services to 45 countries in 5 continents and has consolidated a solid position in the

> Süleyman KARA CEO







ermetaldental.com.tr

Ermetal Workbenches are designed and created to offer supreme quality, functionality, and durability to guarantee capital performance in today's lab environments.

Technical workstations and workbenches are the heart of any busy and efficient dental lab. Daily demands ranging from productivity to employee ergonomics, mean that you have to choose the products that support your systematic work which will last for years.

Our workbench systems offer a huge choice of heights and widths and functional accessories in either single-sided or double-sided or even specially designed configurations. This is the most modular, flexible, re-configurable technician workbench series available today.

Technician Workbenches

Inspire your





Standart Features

HPL-Compact & Wooden Worktops Chrom Legs Fix LED Lighting System 8-Level Analog Speed Switch 800 W Suction Engine Telescopic Drawer Slides Gas & Air Supply Plastic Suction Peg Wooden Arm Rests Round INOX Work Plate 1~

Optional Features

1~

ermetaldental.com.tr

Laminate Worktop Articulated, Flexible Lighting System 8-Level Digital Speed Switch Soft-Closing Drawer Slides Wooden Suction Peg



R

Standart Features

HPL-Compact Worktop Fix LED Lighting System 8-Level Analog Speed Switch 800 W Suction Engine Basic Drawer Slides Gas & Air Supply Plastic Suction Peg Wooden Arm Rests Square INOX Workplate

Optional Features

ermetaldental.com.tr



Laminate Worktop Articulated, Flexible Lighting System Telescopic & Soft-Closing Drawer Slides Wooden Suction Peg Round INOX Workplate





M - 80

Technical Details: Doctor's Single Workbench 22 mm HPL - Compact Worktop Articulated, Flexible Lighting System, 2750 Im 800 W Suction System Gas & Air Supply 2- Drawer Storage System 2- Drawer System for Waste & Dust Complementary Cabinet for Ceramic Furnace Dimensions: 60 x 111,5 x 86 cm (h)

powerful identity.

Technical Details:

Single Technician Workbench 22 mm HPL - Compact Worktop Fix LED - Lighting System, 4000 lm 800 W Suction System Gas & Air Supply 4- Drawer Storage System 2- Drawer System for Waste & Dust Dimensions: 60 x 111,5 x 86 cm (h)

M - 82





M - 82 (CL) -

Technical Details: Single Technician Workbench Chrome Legs Model 22 mm HPL – Compact Worktop Articulated, Flexible Lighting System, 2750 lm 800 W Suction System Gas & Air Supply 5- Drawer Storage System 2- Drawer System for Waste & Dust Dimensions: 60 x 118 x 90 cm (h)







Single Technician Workbench 22 mm HPL - Compact Worktop Fix LED - Lighting System, 5200 lm 800 W Suction System Gas & Air Supply 8- Drawer Storage System 2- Drawer System for Waste & Dust Dimensions: 60 x 150 x 86 cm (h)



M-82/A(CL)

Technical Details: <u>Single Technician Workbench</u> Chrome Legs Model 22 mm HPL - Compact Worktop Articulated, Flexible Lighting System, 2750 lm 800 W Suction System Gas & Air Supply 10- Drawer Storage System 2- Drawer System for Waste & Dust Dimensions: 60 x 158 x 90 cm (h)





Technical Details:

Single Technician Corner Workbench with Storage Module22 mm HPL - Compact Worktop2 x Fix LED-Lighting System, 4000 lm800 W Suction SystemGas & Air Supply8- Drawer Storage System2- Drawer System for Waste & DustStorage Corner ModuleDimensions: 60 x (187 x 187) x 86 cm (h)





ermetaldental.com.tr

M - 82 / C (CL) -

Technical Details:Single Technician Corner Workbench with Storage ModuleChrome Legs Model22 mm HPL - Compact Worktop2 x Articulated, Flexible Lighting System, 2750 lm800 W Suction SystemGas & Air Supply10- Drawer Storage System4- Drawer System for Waste & DustStorage Corner ModuleDimensions: 60 x (190 x 190) x 90 cm (h)






Single Technician Corner Workbench 22 mm HPL- Compact Worktop 2 x Fix LED -Lighting System, 4000 lm 800 W Suction System Gas & Air Supply 8- Drawer Storage System 2- Drawer System for Waste & Dust Dimensions: 60 x (171 x 171) x 86 cm (h)

M - 82 / L

M - 82 / L (CL)

Technical Details: <u>Single Technician Corner Workbench</u> Chrome Legs Model 22 mm HPL - Compact Worktop 2 x Articulated, Flexible Lighting System, 2750 lm 800 W Suction System Gas & Air Supply 10- Drawer Storage System 2- Drawer System for Waste & Dust Dimensions: 60 x (174 x 174) x 90 cm (h)



Technical Details: <u>Head Technician Workbench</u> Chrome Legs Model 22 mm HPL - Compact Worktop Articulated, Flexible Lighting System, 2750 lm 800 W Suction System Gas & Air Supply 10- Drawer Storage System 2- Drawer System for Waste & Dust Dimensions: 89 x 210 x 90 cm (h)

M - 83

ermetaldental.com.tr









Double Technician Workbench 22 mm HPL- Compact Worktop Fix LED – Lighting System, 6200 lm 2 x 800 W Suction System Gas & Air Supply 4- Drawer Storage System 4- Drawer System for Waste & Dust Dimensions: $60 \times 175 \times 86 \text{ cm}(h)$



M - 93 (CL)

Technical Details: Double Technician Workbench Chrome Legs Model 22 mm HPL - Compact Worktop 2 x Articulated, Flexible Lighting System, 2750 lm 2 x 800 W Suction System Gas & Air Supply 5- Drawer Storage System 4- Drawer System for Waste & Dust Dimensions: 60 x 183 x 90 cm (h)





Technical Details:

Double Technician Workbench 22 mm HPL- Compact Worktop Fix LED – Lighting System, 7800 lm 2 x 800 W Suction System Gas & Air Supply 8- Drawer Storage System 4- Drawer System for Waste & Dust Dimensions: $60 \times 215 \times 86 \text{ cm}(h)$

M - 96



ermetaldental.com.tr

M - 96 (CL)

Technical Details: Double Technician Workbench Chrome Legs Model 22 mm HPL – Compact Worktop 2 x Articulated, Flexible Lighting System, 2750 lm 2 x 800 W Suction System Gas & Air Supply 10- Drawer Storage System 4- Drawer System for Waste & Dust Dimensions: $60 \times 222 \times 90 \text{ cm}(h)$



M - 85

Technical Details:

Single Technician Workbench 22 mm HPL - Compact Worktop Fix LED - Lighting System, 4800 lm 800 W Suction System Gas & Air Supply 9- Drawer Storage System 2- Drawer System for Waste & Dust Dimensions: 60 x 138 x 90 cm (h)



Optional Features Articulated, Flexible Lighting System, 2750 lm 0,80 kW Brushless Suction Engine



Optional Features 2 x Articulated, Flexible Lighting System, 2750 lm 2 x 0,80 kW Brushless Suction Engine





16

ermetaldental.com.tr

M - 98

Technical Details:

Double Technician Workbench 22 mm HPL - Compact Worktop Fix LED-Lighting System, 7600 lm 2 x 800 W Suction System Gas & Air Supply 8- Drawer Storage System 4- Drawer System for Waste & Dust Dimensions: 60 x 232 x 90 cm (h)





Technician Group Workbench for Three Technicians 22 mm HPL - Compact Worktop 3 x Fix LED - Lighting System, 4000 Im 3 x 800 W Suction System Gas & Air Supply 3 x Complementary Cabinet for Ceramic Furnace Dimensions: 245 x 285 x 86 cm (h) 13m² Working Space

M - 100

M - 100 (CL)

Technical Details: Technician Group Workbench for Three Technicians Chrome Legs Model 22 mm HPL – Compact Worktop 6 x Articulated, Flexible Lighting System, 2750 Im 3 x 800 W Suction System Gas & Air Supply 3 x Complementary Cabinet for Ceramic Furnace Dimensions: 250 x 290 x 90 cm (h) 14 m² Working Space





Technical Details:

Technician Group Workbench for Three Technicians Chrome Legs Model 22 mm HPL- Compact Worktop 3 x Articulated, Flexible Lighting System, 2750 lm 3 x 800 W Suction System Gas & Air Supply Dimensions: 237 x 275 x 90 cm (h) 14 m² Working Space

M - 150



ermetaldental.com.tr

M - 200

Technical Details: Technician Group Workbench for Four Technicians Chrome Legs Model 22 mm HPL - Compact Worktop 4 x Articulated, Flexible Lighting System, 2750 Im 4 x 800 W Suction System Gas & Air Supply Convenient Shelf System Dimensions: $230 \times 240 \times 90 \text{ cm}$ (h) 10 m² Working Space





Technician Group Workbench for Four Technicians Chrome Legs Model 22 mm HPL - Compact Worktop 4 x Articulated, Flexible Lighting System, 2750 lm 4 x 800 W Suction System Gas & Air Supply Convenient Shelf System Dimensions: $245 \times 245 \times 90 \text{ cm}$ (h) 16 m² Working Space

M - 260

M - 280

Technical Details: Technician Group Workbench for Four Technicians Chrome Legs Model 22 mm HPL – Compact Worktop 4 x Articulated, Flexible Lighting System, 2750 Im 4 x 800 W Suction System Gas & Air Supply 4 x Complementary Cabinet for Ceramic Furnace Dimensions: $305 \times 305 \times 90 \text{ cm}(h)$ 16 m² Working Space



Technical Details:

Technician Group Workbench for Four Technicians 22 mm HPL – Compact Worktop 4 x Fix LED – Lighting System, 4000 lm 4 x 800 W Suction System Gas & Air Supply 4 x Complementary Cabinet for Ceramic Furnace Dimensions: 348 x 348 x 90 cm (h) 20 m² Working Space

M - SAM

Technical Details: Technician Group Workbench for Four Technicians Chrome Legs Model 22 mm HPL - Compact Worktop 8 x Articulated, Flexible Lighting System, 2750 lm 4 x 800 W Suction System Gas & Air Supply 4 x Complementary Cabinet for Ceramic Furnace Dimensions: 355 x 355 x 90 cm (h) 22 m² Working Space





20

ermetaldental.com.tr

M - SAM (CL)



S-BOX



Technical Details:

Single Technician Workbench with Safety Hood 22 mm HPL - Compact Worktop 8 mm strong, closed, Plexy Glass Safety Hood Etange Luminaire with 2 x 18 W Fluorescent Tubes 0,80 kW Brushless Suction Engine Two-Ways Suction Channel 0,10 Micron Filter Sleeve 25 L Capacity for Dust Resevoir Foot Pedal Control Gas & Air Supply Single Drawer System for Waste & Dust Dimensions: $64 \times 86 \times 126 \text{ cm}(h)$

The S-Box has been specifically designed for roughing-out plaster and porcelain. Our main goal is to guarantee a clean and sturdy workplace while making sure that all particles are caught and sealed and can't affect the health of technicians in a negative way.

Dust and even smaller particles are filtered through a special filtering cloth and finally collected in a special container to prevent any danger of inhaling resins, gypsum and polluting metal dust produced while working. Ergonomic controls allow the technician to be efficient and fast with a minimal amount of movement. Technical gimmicks such as the changeable viewing panel, which can be replaced when worn-out is only one example of the unique concept behind this unit.





ermetaldental.com.tr



Laminate Worktop

HPL-Compact Worktop

Wooden Worktop

Drawer Slides

Soft-Closing **Drawer Slides**

Telescopic **Drawer Slides**

Mechanism









22 mm HPL- Compact Worktop Single Drawer, 13 cm (h) Single Door + Shelf Complementary Module Dimensions: $60 \times 50 \times 86 \text{ cm}(h)$

E - 37

E - 35

Technical Details: 22 mm HPL- Compact Worktop Dimensions: $60 \times 60 \times 86 \text{ cm}$ (h)

E - 36

Technical Details: 22 mm HPL- Compact Worktop Double - Door + 2- Shelf Complementary Module Single Door + 2- Shelf Complementary Module Dimensions: $60 \times 50 \times 86 \text{ cm}$ (h)



Technical Details: 22 mm HPL - Compact Worktop 4-Drawer, each 17 cm (h) Complementary Module Dimensions: 60 x 50 x 86 cm (h)







ermetaldental.com.tr

Technical Details: 22 mm HPL- Compact Worktop 2-Drawer, each 13 cm (h) Single Door Complementary Module Dimensions: 60 x 50 x 86 cm (h) E - 38

E - 40 **Technical Details:** 22 mm HPL – Compact Worktop 5- Drawer, each 13 cm (h) Complementary Module Dimensions: 60 x 50 x 86 cm (h)









22 mm HPL - Compact Worktop Single Door + Shelf Complementary Module for Corner Dimensions: 75 x 75 x 86cm (h)

E - 49

Technical Details:

22 mm HPL - Compact Worktop 2- Drawer, each 13 cm (h) Single Door Complementary Module Dimensions: 60 x 50 x 76 cm (h)

E - 42

Technical Details:

22 mm HPL – Compact Worktop Single Door + 2- Shelf Complementary Module Dimensions: $60 \times 50 \times 76$ cm (h)

E - 41

E - 43

Technical Details:

22 mm HPL - Compact Worktop 4- Drawer, each 15 cm (h) Complementary Module Dimensions: 60 x 50 x 76 cm (h)







E - 50

Technical Details: 22 mm HPL – Compact Worktop Double – door + 2– Shelf Complementary Module for Corner Dimensions: $75 \times 75 \times 86 \text{ cm}$ (h)


Lab Systems

LAB. 21

The foundation of an ideal laboratory environment is based on the planning stage. Unfortunately, plaster rooms are often neglected, but the Ermetal difference lies here! Benefit from our years of experience and the variety of solutions for your plaster room – you will immediately feel the difference.









Lab Systems

LAB. 21

SERIES





Technical Details:

Square Legs with a height of 15 cm Single Drawer, 13 cm (h) Single Door + Shelf Laboratory Module Dimensions: 60 x 50 x 90 cm (h)

LAB. 21 - B

LAB. 21 - D4

Technical Details: INOX Worktop Square Legs with a height of 15 cm 4- Drawer, each 18cm (h) Laboratory Module Dimensions: 60 x 50 x 90 cm (h)



LAB. 21 - A

Technical Details: INOX Worktop Square Legs with a height of 15 cm Single Door + 2- Shelf Laboratory Module Dimensions: 60 x 50 x 90 cm (h)



Flawless

ermetaldental.com.tr



INOX Worktop Square Legs with a height of 15 cm 3- Drawer, each 23,5 cm (h) Laboratory Module Suitable for Plaster Storage Dimensions: 60 x 50 x 90 cm (h)

LAB. 21 - C

Technical Details:



Technical Details: INOX Worktop Square Legs with a height of 15 cm 5-Drawer, each 14 cm (h) Laboratory Module Dimensions: 60 x 50 x 90 cm (h)





LAB. 21

SERIES



INOX Worktop Integrated INOX Hood 35 x 70 x 18 cm (h) Dimensions for INOX Sink INOX Sink Grid Plastic or INOX Plaster Trap Air Gun Nozzle Square Legs with a height of 15 cm Double - door Laboratory Module Dimensions: 60 x 100 x 90 cm (h)

LAB. 21 - E 3

INOX Worktop 35 x 70 x 18cm (h) Dimensions for INOX Sink INOX Sink Grid Plastic or INOX Plaster Trap Air Gun Nozzle Square Legs with a height of 15 cm Double – door Laboratory Module Dimensions: 60 x 100 x 90 cm (h)

LAB. 21 - E 2

Technical Details:

INOX Worktop 35 x 40 x 18cm (h) Dimensions for INOX Sink Air Gun Nozzle Square Legs with a height of 15 cm Double - door Laboratory Module Dimensions: 60 x 100 x 90 cm (h)

LAB. 21 - E1

Technical Details:







LAB. 21 - J

Technical Details: Completely made of INOX Heavy - Duty Castor Wheels, fully lockable 3 Compartments for Plaster 65 L Capacity Dimensions: 34 x 48 x 58 cm (h)





INOX Worktop Square Legs with a height of 15 cm Single Door + 2- Shelf Laboratory Module 60 x 100 x 90 cm (h)

LAB. 21 - KA





Integrated Waste Chute with Spatula Scraper

Technical Details:

INOX Worktop

40 L Waste Bin in Cabinet

LAB. 21 - G

Square Legs with a height of 15 cm

Dimensions: $60 \times 50 \times 90 \text{ cm}(h)$

Single Door + Shelf Laboratory Module

Technical Details:

INOX Worktop Integrated Waste Chute with Spatula Scraper 40 L Waste Bin in Cabinet Square Legs with a height of 15 cm Tilt-Out Drawer Suitable for Plaster Storage Single Drawer, 15 cm (h) Single Door + Shelf Laboratory Module Dimensions: 60 x 100 x 90 cm (h)

LAB. 21 - GA

LAB. 21 - GB

Technical Details: INOX Worktop Integrated Waste Chute with Spatula Scraper 40 L Waste Bin in Cabinet Square Legs with a height of 15 cm 2- Drawer, each 30 cm (h) Suitable for Plaster Storage

Single Door + Shelf Laboratory Module

Dimensions: $60 \times 100 \times 90 \text{ cm}(h)$

LAB. 21 - GC

Technical Details: INOX Worktop Integrated Waste Chute with Spatula Scraper 40 L Waste Bin in Cabinet Square Legs with a height of 15 cm 3- Drawer, each 23,5 cm (h) Suitable for Plaster Storage Single Door + Shelf Laboratory Module Dimensions: 60 x 100 x 90 cm (h)







ermetaldental.com.tr

Lab Systems

LAB. 21



Technical Details: INOX Worktop Square Legs with a height of 15 cm Single Door + 2- Shelf Laboratory Module Dimensions: 60 x 100 x 90 cm (h)

LAB. 21 - AK _

LAB. 21 - H

Technical Details: Completely made of INOX Heavy-Duty Castor Wheels, fully lockable INOX Handle 85 L Capacity Dimensions: 40 x 45 x 65 cm (h) Lab Systems

LAB. 21

SERIES

Technical Details:

22 mm HPL - Compact Worktop 4- Shelf Shelving Unit for packaging Square Legs with a height of 15 cm Single Door and 5- Drawer Module System Dimensions: 60 x 100 x 205 cm (h)

LAB. 21 - W 100

LAB. 21 - W 150

Technical Details:

22 mm HPL - Compact Worktop 4- Shelf Shelving Unit for packaging Square Legs with a height of 15 cm Double Door and 5- Drawer Module System Dimensions: 60 x 150 x 205 cm (h)

LAB. 21 - AS-3

Single Door and 2- Shelf Dimensions: 30 x 50 x 60 cm (h)

LAB. 21 - AS-1

Technical Details: Wall - Mounted, 2- Shelf Shelving Unit Dimensions: 30 x 100 x 60 cm (h)

Technical Details:

Single Wall Cabinet



ermetaldental.com.tr



Technical Details: Double Wall Cabinet Double – door and 2– Shelf Shelving Unit Dimensions: 30 x 100 x 60 cm (h)

LAB. 21 - AS-2

LAB. 21 - AS-4

Technical Details: Wall-Mounted, 2- Shelf Shelving Unit with Sliding Glass Doors Dimensions: 30 x 100 x 60 cm (h)











ER - L036



ER - L061




ER - L040









all products

The possibilities are endless.

From Inspiration to Realisation

We bring together inspiration and know-how. Art and life...

Each ERMETAL collection has its own unique personality.

values that define ERMETAL and our collections.

Our collections combine original designs, high-quality materials and unique know-how.

Our design process is a trinity between technology, materials science and intelligent form.



- Creativity, customization and responsibility: the unique





Büğdüz Mah. Çankırı Bul. No: 119 06750 Akyurt ANKARA - TÜRKİYE **T** : +90 312 348 64 08 (pbx) **F** : +90 312 348 94 64

ermetaldental.com.tr info@ermetaldental.com.tr